



# Aspen<sup>™</sup> Series

## Design Choices, Style, Quality

When you are looking for that perfect, new replacement door for your home, look no further than Raynor's Aspen<sup>™</sup> Series. With all the design choices Aspen<sup>™</sup> offers, you are sure to find the perfect combination that will enhance your home's curb appeal and value.



#### AP200

The Aspen<sup>™</sup> model AP200 is a 2" thick, thermally efficient door, featuring Neufoam<sup>™</sup> polyurethane insulation that fills 100% of the section's interior. Combine this with all the decorative options available, and you have a best-in-class door that just can't be beat.



#### AP138

The Aspen<sup>M</sup> model AP138 is a 1%" thick door and also features Neufoam<sup>M</sup> polyurethane insulation. The AP138 is ideal for moderate climate areas, and offers all of the options available to the AP200.



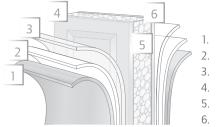
800-472-9667 • www.raynor.com

# AP200 & AP138

# Aspen™

Raynor Aspen<sup>™</sup> garage doors are available in two thickness options; 2" and 1%". Both models feature Neufoam<sup>™</sup> insulation technology, ensuring that 100% of the section's interior is filled with energy saving polyurethane insulation. The 2" thick AP200 has an exceptional R-value of 18, while the 1%" thick AP138 has a R-value of 13. Both doors carry a "For As Long As You Own Your Home" limited section warranty against rust, six (6) year limited warranty on hardware, and a three (3) year limited warranty on springs to the original purchaser.<sup>\*</sup>

#### Aspen<sup>™</sup> Panel Construction



Baked-on finish Epoxy primer

- Galvanized layer
- High-strength steel
- Polyurethane insulation
- High-strength steel

\*See www.raynor.com for complete and full Limited Warranty details.

#### Colors



#### **Optional Woodgrain Finishes**



#### **Optional Post Paint Finish**



Raynor's OptiFinish<sup>™</sup> paint process allows your Aspen door to be customized with more than 1,800 Sherwin-Williams<sup>®</sup> colors.



Aspen, black with colonial raised panel embossment and prairie windows

#### Hardware Options Standard

Aspen doors feature galvanized steel track and hinges, Egyptian coated springs, and heavy-duty nylon rollers with steel ball bearings for long life and quiet operation.

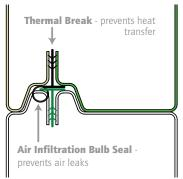
#### Optional

Raynor's EnduraCote<sup>™</sup> system includes white powder coated track, end stiles and hinges, black powder coated extended life springs and torsion bar. The EnduraCote<sup>™</sup> option also extends the Limited Warranty\* on hardware and springs to the original purchaser "For As Long As You Own Your Home" against defects in material and workmanship.



#### WeatherLock<sup>™</sup> Section Joints

Aspen<sup>™</sup> doors incorporate Raynor's exclusive WeatherLock<sup>™</sup> section joint. Raynor's proprietary modified tongue-in-groove joint provides exceptional strength, moving the joint forward to increase effectiveness of the air and water seal, keeping out unwanted water and air infiltration, while providing unyielding section strength and integrity.



#### **Panel Options**

Aspen<sup>™</sup> offers seven distinctly different panel options to help give your home a custom and unique look.



Raised Colonial





Flush

Plank (Beadline)

Mixed Panel Raised or Recessed

Recessed Colonial Grooved

Recessed Ranch Grooved

**Sizes:** *Heights:* 6'0", 6'3", 6'6", 6'9", 7'0", 7'3", 7'6", 7'9", 8'0", 8'3", 8'6", 8'9", 9'0", 9'3", 9'6", 9'9", 10'0" *Widths:* All except mixed panel 4'0" - 20'0"; mixed panel 8'0" - 20'0"

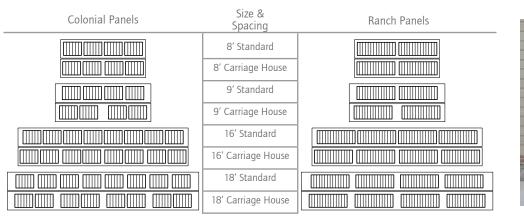
### Carriage House Panel Spacing Option

#### **Carriage House Panel Sizes**

Carriage House Options are available in: Width: 8'0" through 20'0" Height: 6'0", 6'3", 6'6", 6'9", 7'0", 7'3", 7'6", 7'9", 8'0", 8'3", 8'6", 8'9", 9'0", 9'3", 9'6", 9'9", 10'0"

#### Standard vs. Carriage House Panels

Capture the look of a carriage house door with specially spaced embossments that replicate the traditional carriage house look of the past and provides additional space between embossments for handles.





### Mixed Panel Patterns\*

The mixed panel pattern combines ranch and colonial panels either in raised or recessed embossments, giving your new Aspen<sup>™</sup> door a unique look with one of a kind curb appeal.

Pattern #	Design	Door Width	Approx. End Stile Width	Mutt Spacing
MP-1		8' 0" 8' 6"	35⁄8"	3.00"
1011 - 1		65⁄8"	5.00	
MP-1		8' 6 1/8"	47⁄8"	4.75"
		9' 11 7/8"	13¾"	
MP-2		10' 0"	41/8"	3.00"
		11' 11 7/8"	161/8"	
MP-3		12' 0"	4 <sup>3</sup> / <sub>4</sub> " 16 <sup>5</sup> / <sub>8</sub> "	3.00"
		13' 11 <sup>7</sup> / <sub>8</sub> " 12' 0"	4 <sup>3</sup> / <sub>4</sub> "	
MP-4		13' 11 <sup>7</sup> / <sub>8</sub> "	474 165⁄8"	3.00"
		12' 0"	43/4"	
MP-5		13' 11 7/8"	165%"	3.00"
		14' 0"	51/4"	
MP-10		14' 11 7⁄8"	111/8"	3.00"
		14' 0"	51/4"	
MP-11		14' 11 7⁄8"	111/8"	3.00"
		15' 0"	73/4"	u
MP-10		15' 11 7⁄8"	13¾"	4.75"
		15' 0"	73⁄4"	4 75"
MP-11		15' 11 7⁄8"	13¾"	4.75"
MD 14		16' 0"	5¾"	3.00"
MP-14		17' 7 7⁄8"	15¾"	5.00
MP-15		16' 0"	5¾"	3.00"
1017-13		17' 7 1⁄8"	15¾"	5.00
MP-6		16' 0"	5 <sup>3</sup> ⁄4"	3.00"
		17' 7 1/8"	15¾"	0.00
MP-7		16' 0"	53/4"	3.00"
		17' 7 %"	15¾"	
MP-8		16'0"	53/4"	3.00"
		17' 7 ⅔" 16' 0"	15 <sup>3</sup> ⁄ <sub>4</sub> "	
MP-9		17' 7 %"	5 <sup>3</sup> ⁄ <sub>4</sub> " 15 <sup>3</sup> ⁄ <sub>4</sub> "	3.00"
		17'8"	41/4"	
MP-12		19' 9 %"	171/4"	3.00"
		17' 8"	41/4"	
MP-13		19' 9 %"	171⁄4"	3.00"
		19' 10"	53/4"	
MP-16		20' 0"	65%	3.00"

\*All mixed panel patterns available in recessed groove or raised panel style.

#### Window Options

Clear Colonial	С

Obscure Colonial

#### **Snap-In Inserts**

	and strength of the local division of the		-
100	82	100	TA.
	1.000		



 $\odot$ 



Cathedral



Waterton



Cascade



_	_
Stoc	kton
Stoc	Kton





-

244



Stockbridge Ranch





Arched Stockton Ranch



Sunburst 6

-



-

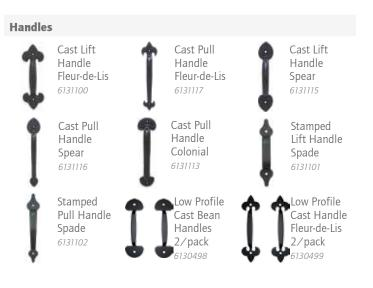
Sunburst 8





# **Optional Window & Decorative Hardware**

Raynor's many window and decorative hardware options add the finishing touches to your Aspen<sup>™</sup> door. These small details customize the door to your home and increase curb appeal.



Stamped 16" Hinge Narrow

Spade (15/8" High) 6131111

Stamped 24" Hinge

Spade 6131106

Cast 16" Hinge

Assembly Spear 6131103

Cast 17" Fleur-de-Lis

Straps 4/pack 6130492

#### Straps

Stamped 16" Hinge Spade (2" High) 6131105



Cast 16" Hinge Colonial 6131114





#### Misc

Screws 10/pack 6131125







Sunray (4 panel)



# Operators Convenient and Reliable



Raynor's full line of residential operators offer a broad selection of performance, features and durability. All models offer the ultimate in safety and security features, are available in a variety of horsepower levels and drive systems, as well as wall mounted jackshaft operators and battery backup systems. MyQ<sup>™</sup> technology enables you to securely monitor and control your garage door opener with your smart phone, tablet or computer.

Prodigy II™

RAYNDR

Raynor's commercial ControlHoist<sup>™</sup> operators, with solid-state logic board control, are available in a variety of motor and voltage combinations to meet any commercial or industrial application. Raynor's commercial FireHoist™ fire door operators are UL listed for use with Raynor FireCoil<sup>™</sup> doors, as well as for retro-fit applications where existing fire doors require new operators.

For more information on Raynor openers, find the authorized Dealer nearest you at www.raynor.com or call 800-4-RAYNOR (472-9667).

# Follow Us

#### Follow Raynor on social media.

Stay in the know with Raynor by following us on social media. Search for Raynor or go direct, below are the links. Want more information? Don't forget to visit our website, www.raynor.com.



#### Facebook

https://www.facebook.com/RaynorGarageDoors/



#### Twitter

https://twitter.com/raynordoors

#### YouTube

http://www.youtube.com/raynorgaragedoors



#### Houzz

http://www.houzz.com/pro/marketing8417/raynor-garage-doors



P.O. Box 448, 1101 East River Rd. Dixon, IL 61021-0448 1-800-4-RAYNOR (472-9667)

Exclusively Distributed by:

